MAY

kindergarten

MATH & LITERACY CENTERS



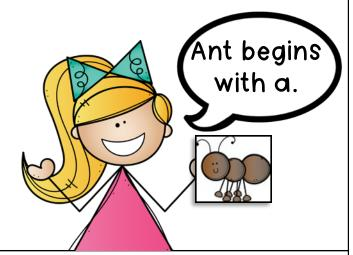
Deanna Jump

identify the ending sound in words.



I Can

identify the beginning sound in words.




I Can

recognize words that rhyme.



I Can

measure the length of objects.

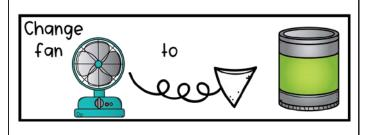


read and write words with picture support.



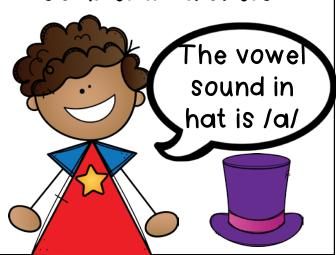
I Can

change sounds in words to make new ones.



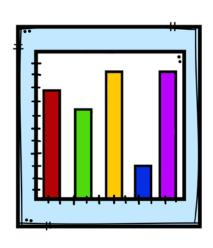
I Can

identify the vowel sound in words.



I Can

count and graph information.




count objects and write numerals to show how many.



I Can

sort words by blend.




I Can

Subtract to find the difference.



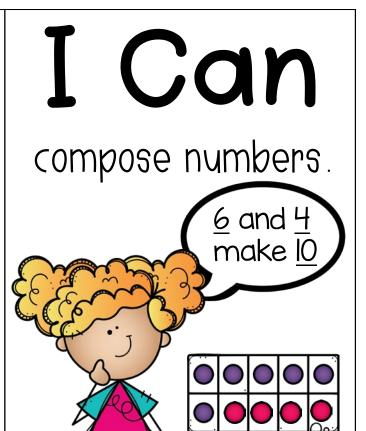
I Can

count on from a given number.



sort words by digraph.





Sum Sort


Tean...
Choose a card.








Solve the equations and sort them where they belong.




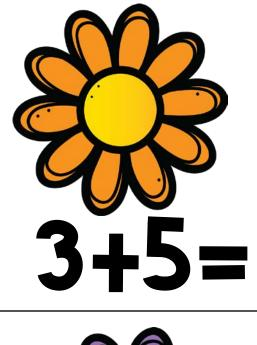
Write the equations.

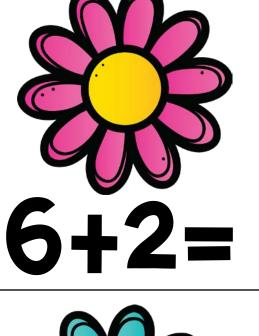




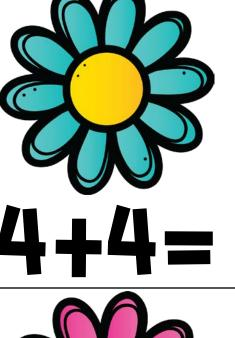


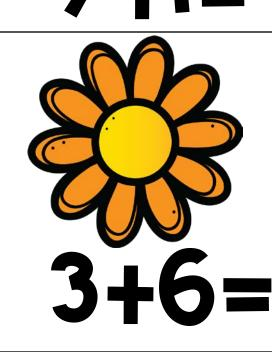


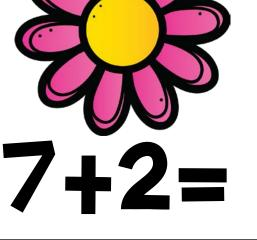


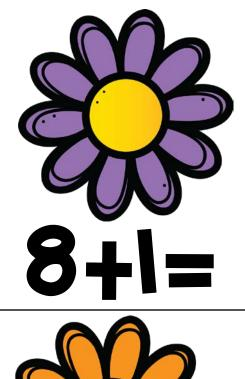







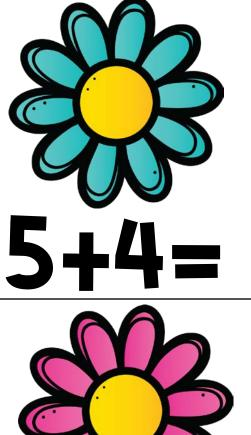


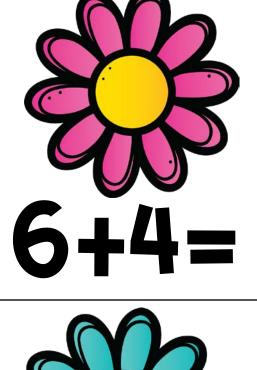


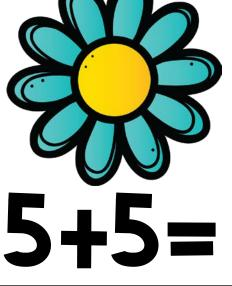












Sum Sort


Solve the equations and sort them by sum. Write the equations where they belong.

8	

Counting Flowers



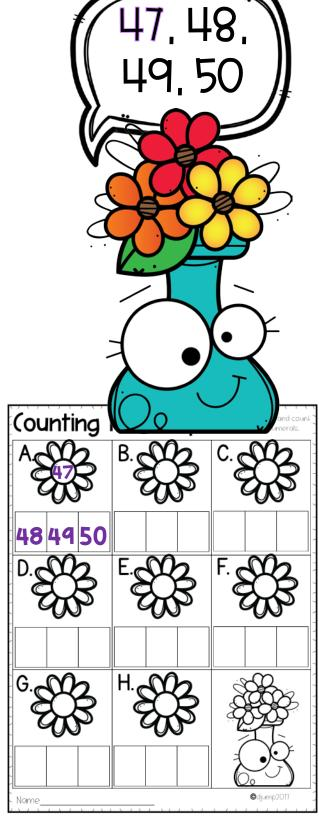
Say the number and count on.





50₅chart									
ı	2	3	4	5	6	7	8	9	10
II	12	13	14	15	16	17	18	19	20
21	22	23	24	25	26	27	28	29	30
31	32	33	34	35	36	37	38	39	40
41	42	43	44	45	46	47	48	49	50

Write the numerals.









50s chart

	2	3	4	5	6	7	8	q	10
	12	13	14	15	16	17	18	19	20
21	22	23	24	25	26	27	28	29	30
31	32	33	34	35	36	37	38	39	40
41	42	43	44	45	46	47	48	49	50

50s chart


	2	3	4	5	6	7	8	9	10
II	12	13	14	15	16	17	18	19	20
21	22	23	24	25	26	27	28	29	30
31	32	33	34	35	36	37	38	39	40
41	42	43	44	45	46	47	48	49	50

(ounting Flowers Say the number and count on. Write the numerals. **©**djump2017 Name


Count & Graph It!





Count, Tally, Graph, & Answer.



Count, tally and graph the information.








Count & Graph It!

			<u> </u>	ally Marks	<u> </u>		
Count		<u></u>					
XX							
		_		200			
Graph	र्यं		_				
	Ø						
	4						
Circle the	e one that is	s the more		6 5			
Circle	the one tho	nt is less.		6 5			
					7		
+	-	=			_+	 =	
Name							

SUNSHINE






Record some of my rolls.


Roll, add and cover the sum.











SUNSHINE DI Record some of your rolls.

Name_____

©djump2018

Sunny Subtraction



Solve the subtraction problems and sort them where they belong.











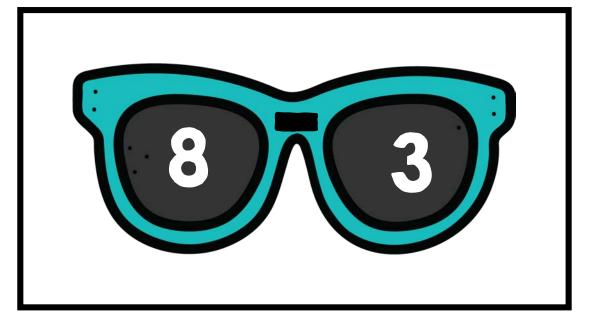
Write the equations.


Sunny Subtraction Solve the subtraction problems and sort them where they belong. Write the equations						
55	6					
8-3=5						




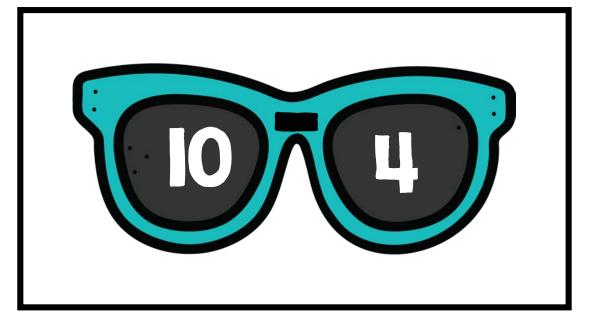


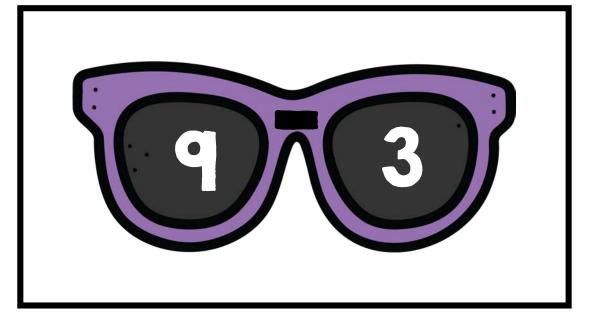


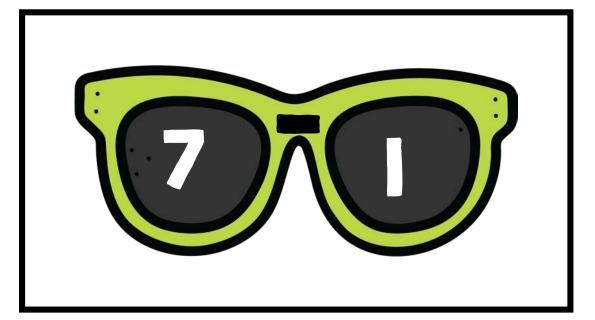


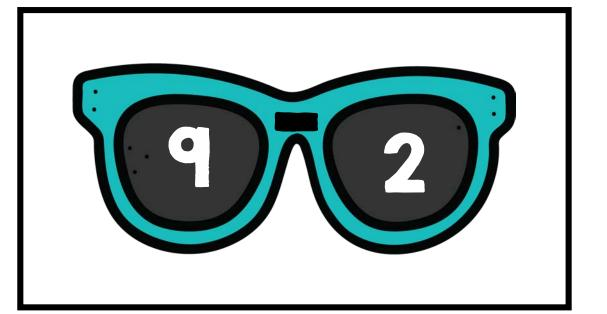


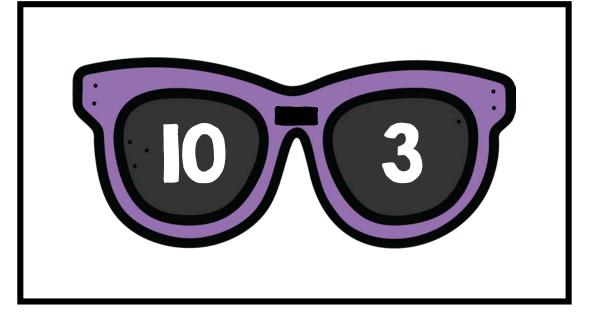















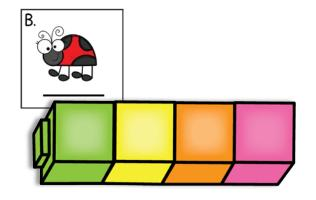
Sunny Subtraction

Solve the subtraction problems and sort them where they belong. Write the equations

55	6	

MEASURE UP!





WEASURE UP!

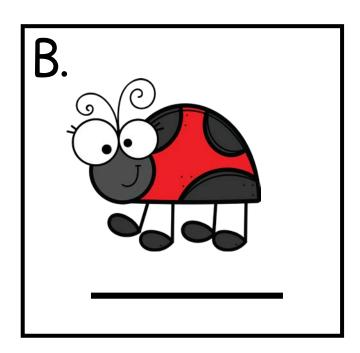
Use cubes to measure the bugs.


____cubes
____cubes
___cubes
___cubes

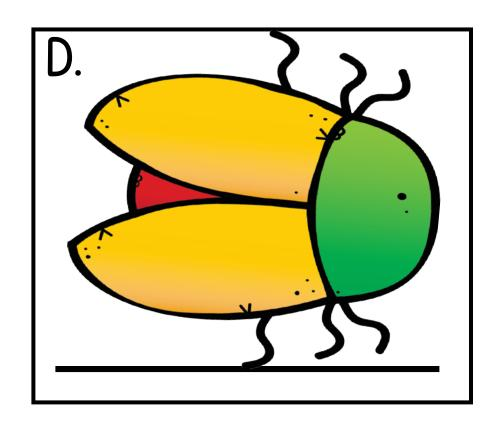
Record the measurements.


Use cubes to measure the bugs.











MEASURE UP!

Use cubes to measure the bugs.

	cubes
~ ~ ~	cubes
	cubes
555	cubes

Vowel Time 4 in a row


1 Can long & short vowels

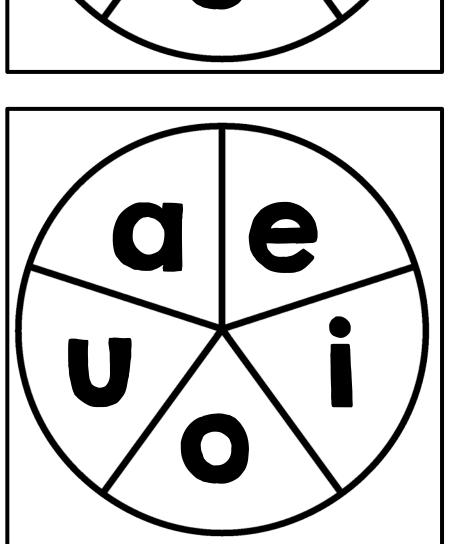
Spin the spinner and say the vowel sound.




Cover a picture that matches the vowel sound.

4 in a row WINS!








Copy on colored paper, laminate and cut. Kids can laminate the game board. Provide plastic chips for use a paperclip and a pencil to spin. Copy and the students to cover pictures.

Vowel time

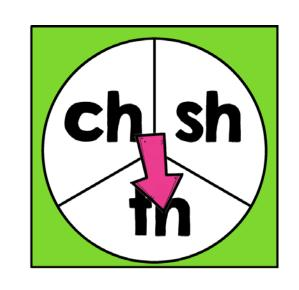
long & short vowels 4 in a row



Digraphs 4 in a row




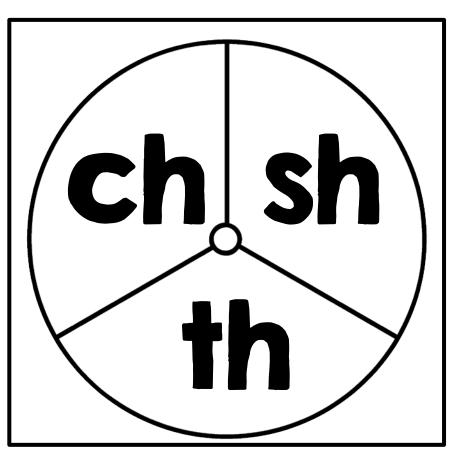
Spin the spinner and say the digraph sound.

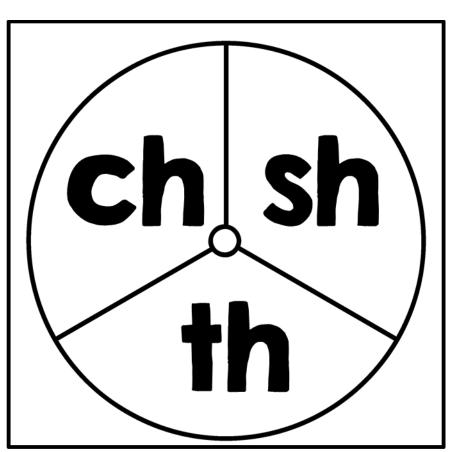


Cover a picture that starts with that sound.

4 in a row WINS!









Copy on colored paper, laminate and cut. Kids can laminate the game board. Provide plastic chips for use a paperclip and a pencil to spin. Copy and the students to cover pictures.

digraphs 4 in a row



Pack it or Trash it!






Grab a card and say the sound of the letters.




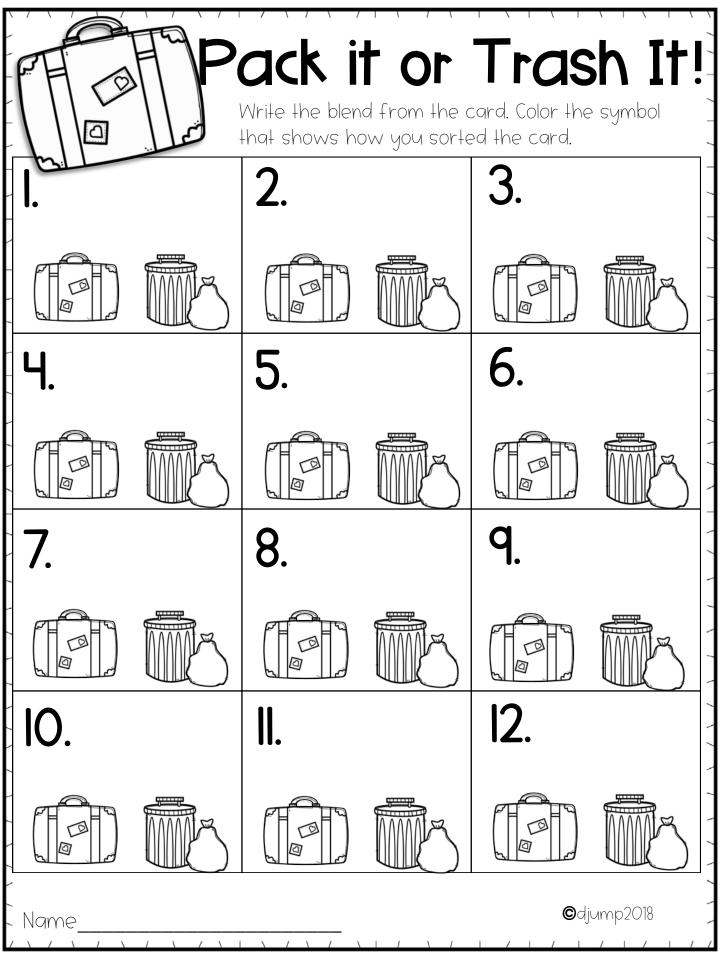


If the picture matches the blend, pack it! If it doesn't, trash it!


Write the blend from your card and color the symbol to show how you sorted.



















Blooming CVCE words







Say the name of the pictures and cover the letters that


make the word.


Lucky CVC Words

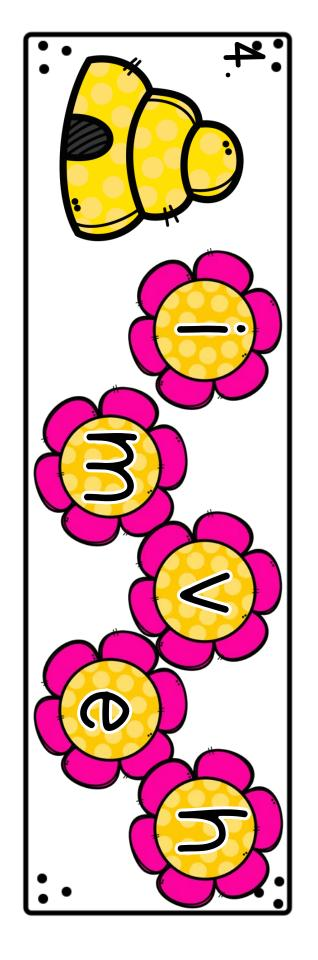
Record the cvc words.
Choose one of the words and write a sentence.


1. 2. 3. 4.


Write the word on the response sheet.












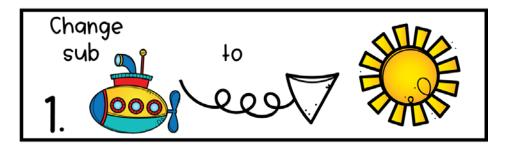


Blooming CVCE Words Record the cvc words. \searrow Choose one of the words and write a sentence. 2. 3. 5. 6. Name__ ©djump2017

CHANGE IT UP!





Read the word.




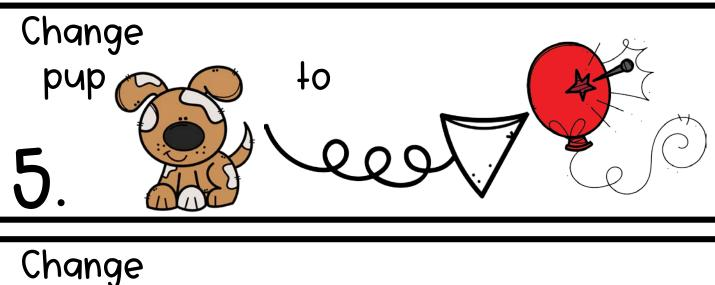
Change a letter and write the

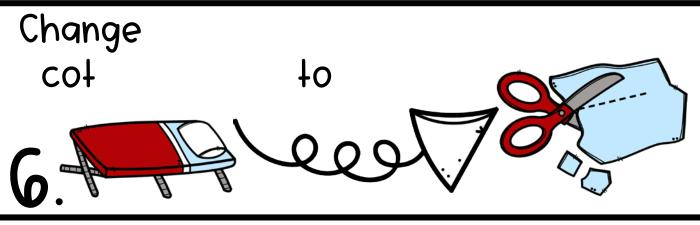
new word.

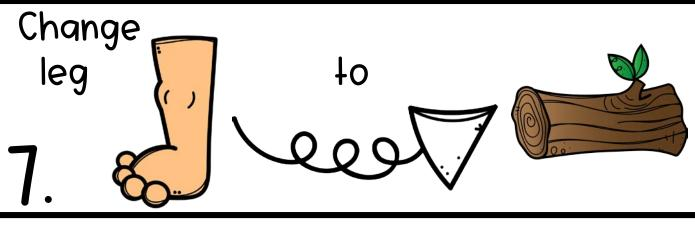


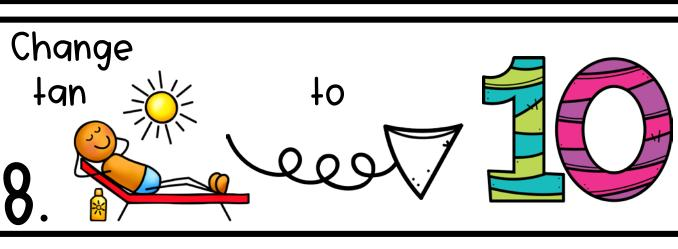












CHANGE IT UP!

Record the word. Change a letter and write the new word.

- Name

sub

bat 2.

3. can

sat

8.

5. pup

cot 6.


leg 7.

tan

May Writing




Find the pictures and write the words.







Choose a word and write a sentence.

Find	ay Writi The pictures and write the one of the words and write 2.	words.
પ worm	5.	6.
7.	8.	9 .







terms of use:

This unit is the intellectual property of Deanna Jump and is protected through copyright registrations. All rights reserved. No part of this digital download may be reproduced or shared without additional licenses, or placed on the internet for others to access without the prior permission from the publisher.

Please Note: If you store this resource online (Google, Weebly, SCRIBD, etc;) it is searchable by Google and it infringes on our intellectual property rights.

If you want to use this download for more than one teacher an additional user license will need to be purchased.

THANK YOU!



CR6dI†2:



